Matching Pictographs

Name:_____

Date:_____

Determine which pictograph best represents the information in the chart.

1)	Location	Pictures Taken	2)
	Party	14	
	School	28	
	Home	21	
	Zoo	7	

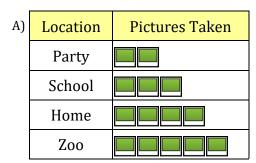
)	Location	Pictures Taken
	Party	42
	School	14
	Home	28
	Zoo	21

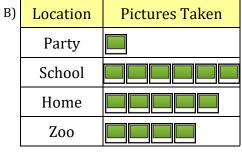
3)	Location	Pictures Taken
	Party	35
	School	7
	Home	14
	Zoo	42

4)	Location	Pictures Taken
	Party	7
	School	42
	Home	35
	Zoo	28

5)	Location	Pictures Taken
	Party	14
	School	21
	Home	28
	Zoo	35

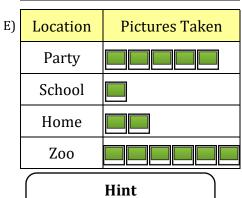
6)	Location	Pictures Taken
	Party	21
	School	28
	Home	14
	Zoo	7

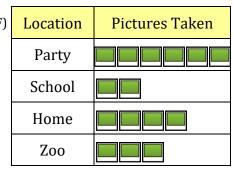




C)	Location	Pictures Taken
	Party	
	School	
	Home	
	Zoo	

D)	Location	Pictures Taken
	Party	
	School	
	Home	
	Zoo	





Answers:

= 7 pictures

Each

Matching Pictographs

Name:

Date:_____

Determine which pictograph best represents the information in the chart.

1)	Location	Pictures Taken	
	Party	14	
	School	28	
	Home	21	
	Zoo	7	

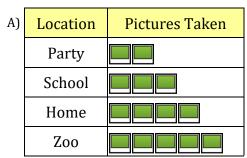
2)	Location	Pictures Taken
	Party	42
	School	14
	Home	28
	Zoo	21

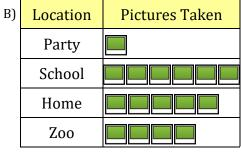
3)	Location	Pictures Taken
	Party	35
	School	7
	Home	14
	Zoo	42

4)	Location	Pictures Taken
	Party	7
	School	42
	Home	35
	Zoo	28

5)	Location	Pictures Taken
	Party	14
	School	21
	Home	28
	Zoo	35

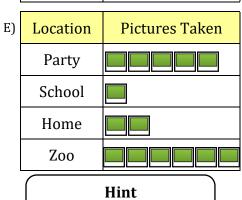
6)	Location	Pictures Taken	
	Party	21	
	School	28	
	Home	14	
	Zoo	7	

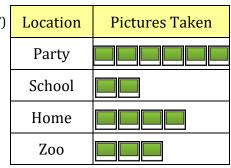




C)	Location	Pictures Taken
	Party	
	School	
	Home	
	Zoo	

D)	Location	Pictures Taken
	Party	
	School	
	Home	
	Zoo	





Answers:

1)
$$\longrightarrow$$
 C

$$2) \longrightarrow F$$

= 7 pictures

Each

$$3) \longrightarrow E$$

$$5) \longrightarrow A$$