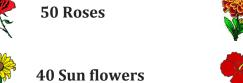
Bar Graph

Name:		

Date:_____

Use the information below to color in the graph showing floral sales. Answer the questions using bar graph.





10 Marigolds

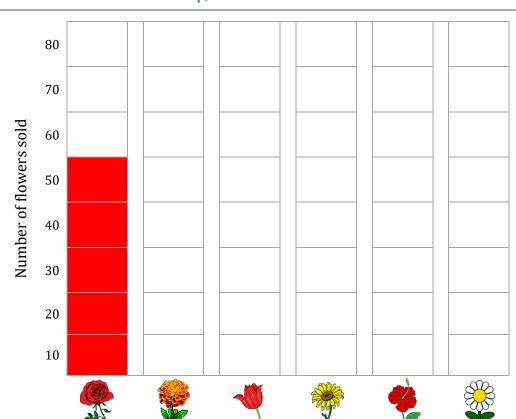
30 Hibiscuses



20 Tulips



60 Daisies



1) What is the difference on sales of flowers between daisies and roses?

10

- 2) How many flowers were sold?
- 3) There are fewer hibiscuses than roses. Is it True or False?
- 4) Which flower did they sell more?
 - Daisy

O Sunflower

O Marigold

O Rose

Bar Graph

Name:		

Date:__

Use the information below to color in the graph showing floral sales. Answer the questions using bar graph.



50 Roses



10 Marigolds



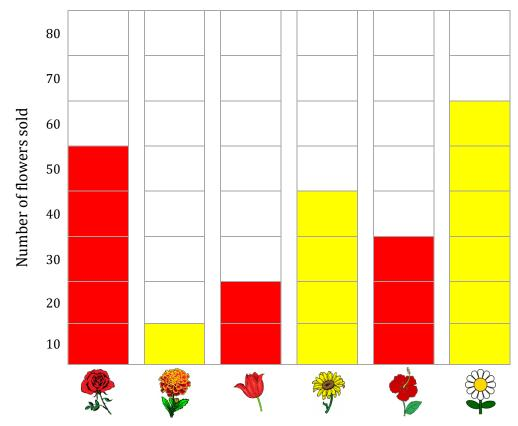
20 Tulips



30 Hibiscuses



60 Daisies



What is the difference on sales of flowers between daisies and roses? 1)

10

2) How many flowers were sold?

210

3) There are fewer hibiscuses than roses. Is it True or False?

True

Which flower did they sell more? 4)

Daisy

O Sunflower

O Marigold

O Rose