

Pictograph - Fruits

Nama		

Date:_____

The Pictograph shows the number of fruits brought by the students. Use the graph to answer the questions.





1				

Hint




= 2 Fruits

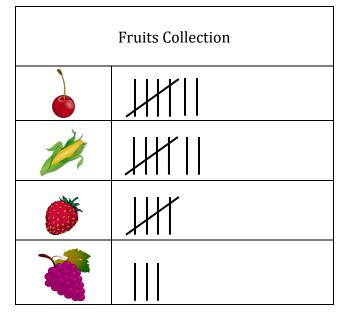
Pictograph - Fruits


Name:_____

Date:_____

The Pictograph shows the number of fruits brought by the students. Use the graph to answer the questions.







Hint
= 2 Fruits